Appendix 2

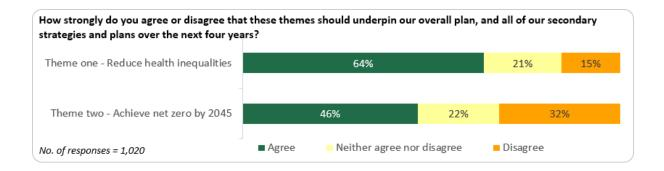
Headline results of "Shaping Our Future" Survey

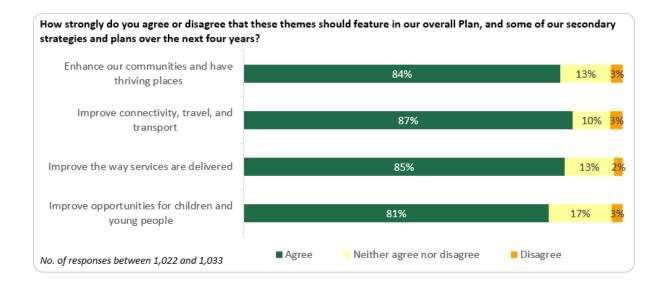
1,472 people responded to the survey by the deadline of 15 December 2023.

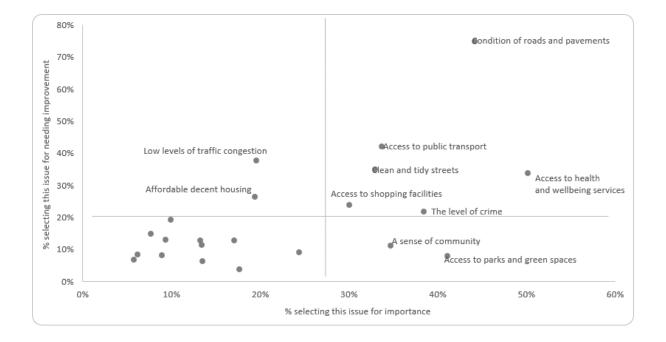
Overall, how satisfied or dissatisfied are	you with your	local area as a pl	lace to live or wo	rk?	
59%			13%	28%	
No. of responses = 1,023	Satisfied	Neither satis	fied nor dissatisfi	ed Dissatisfied	

Do you agree or disagree that your local area is a place where people from different backgrounds get on well together					
	71%		16%	11%	
No. of responses = 1,000	Agree	Disagree	Don't know		

How safe or unsafe do you feel when outside in your local area after dark?					
53%		22%	25%		
No. of responses = 915	■ Safe	Neither safe nor unsafe	Unsafe		







Reduce support for people who want to stop smoking	58%	15%	% 27%
Reduce support for people who want to lose weight	53%	16%	31%
Increase use of assistive technology in adult social care	49%	39	9% 13%
Review use and opening hours of buildings for day care and.		%	51%
Reduce the provision of community grants	23% 31%	6	46%
Increase charges for adult social care	18% 21%	6	2%
Find and train more foster carers to save on expensive.		87%	11% 2%
Have more local schools for children who need additional.	. 779	6	18% 6%
Review access to subsidised travel	45%	23%	32%
Review school holiday activity provision	45%	26%	30%
Review use and opening hours of buildings such as.		22%	40%
Increase digital, rather than face to face, contact with people	30% 13%		56%
Make more rooms and spaces in council buildings available.		89%	8% <mark>3%</mark>
Share more services with other councils to reduce costs	8	34%	8% 8%
Use AI to make services more efficient	51%	24%	25%
Lower the amount of Council Tax Support available from 100%	44%	28%	28%
Increase council tax	40%	10%	50%
Reduce the amount we spend on emergency help for people.		24%	43%
Review tourism and place marketing services	66%		23% 10%
Review how we support arts and culture to spend less money.	. 64%		15% 21%
Review the support services we provide to businesses	63%		25% 11%
Consider selling estates owned by the council, such as farms	52%	19%	29%
Cut the grass less often	42%	11%	47%
Reduce subsidies for leisure activities	26% 12%	6	2%
Reduce the opening hours of libraries	19% 10%	71%	
Reduce the frequency of bin collections	9% 4%	87%	
Sweep the pavements and roads less often	22% 10%	68%	6
Increase car parking charges	21% 6%	74%	
Reduce the amount of money borrowed to fix pot holes	9% 7%	84%	
	■ Support	Don't know	Oppose

